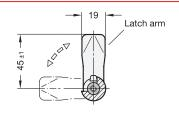
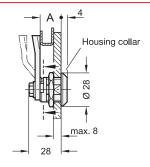
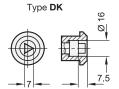
Operation with Socket Keys

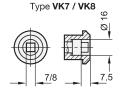


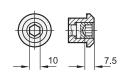












Type SK10

Type

DK With triangular spindle

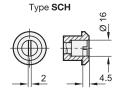
VK7 With square spindle

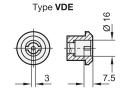
VK8 With square spindle

SCH With slot

VDE With double bit

SK10 With hexagon







Latch arm distance A									d	h		
4	8	13	16	20	24	28	32	36	40	45	28	4
6	10	14	18	22	26	30	34	38	42	50	28	4

Specification

- Lock housing Zinc die casting
- Housing collar, chrome plated
- Housing collar Powder coated
- Black, RAL 9005, textured finish
- Other parts
 Steel, zinc plated, blue passivated
- Protection class IP65
 IP Protection Classes → Page 2153
- RoHS

Accessory

- Socket Keys GN 119.2 → Page 1266
- Protective Caps GN 120 → Page 1268
- Opening Handles GN 120.1 → Page 1269
- Protective Guide Plates GN 120.2
 - → Page 1270
- Internal Cabinet Handles GN 120.3
 - → Page XYZ
- Sheet metal punches GN 123 → Page XYZ

On request

Other operations

Information

3

SW

Latches GN 115 lock by a turning operation limited to 90° which moves the latch arm in the locked position behind the door frame. The bevels of the latch arm ease the closing of the door.

Latch arms are available with different bend angles to cover a latch arm distance A from 4 to 50 mm.

Latches GN 115 are supplied with loosely enclosed latch arm.

see also...

- Construction and Assembly Instructions → Page 1201
- List of Latch Types → Page 1196 ff.
- Latches GN 115 (with Operating Elements) → Page 1200
- Stainless Steel Latches GN 115 (Operation with Socket Keys)

→ Page 1207

How to order (Housing collar, chrome plated)	1	Туре
GN 115-VK8-20	2	Latch arm distance A

How to order (Housing collar, black)	1	Туре
1 2 3	2	Latch arm distance A
GN 115-SCH-32-SW	3	Finish