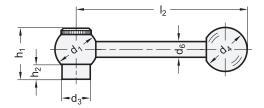
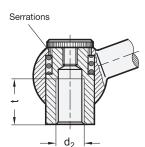
GN 6337.3

Adjustable Clamping Levers

Push to Disengage

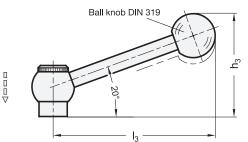








- 🕴 Туре
- M Straight lever
- N Angled lever



Ų	2										
d ₁	d ₂		d ₃	d ₄	d ₆	h ₁	h ₂	h ₃ ≈	l ₂	I ₃ ≈	t min.
20	M 6	M 8	13,5	20	8,5	25	8	46	74	70	12
25	M 8	M 10	16	25	11	29	8	58	93	87	15
28	M 10	M 12	19	30	13	33,5	10,5	70,5	116	109	18

Specification

- Steel
- Blackened
- Ball knobs DIN 319 Plastic, Duroplast Black, shiny finish
- RoHS

Information

Adjustable clamping levers GN 6337.3 have proved to be ideal whenever parts have to be clamped in a confined space or a particular lever position is required. The insert is connected with the lever via serrations in the ball bore which can be disengaged.

Pushing the lever down, disengages the serrations and the lever can be swivelled to the ideal clamping position. Engagement is achieved by releasing the lever.

Should a rotation of 360° not be possible, the insert can be lightly screwed in (after the lever is disengaged) via a slot in the knurled screw.

see also ...

• Ball Levers DIN 6337 (Steel, Blackened) → Page 504

How to order	1	d ₁
000		d ₂
GN 6337.3-28-M12-N	3	Туре