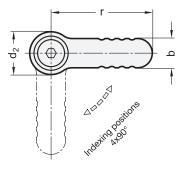
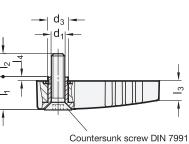
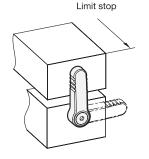
3.1

3.2

3.6









3 Type

Mounting with countersunk screw

U	2								
r	d ₁	b	d ₂	d ₃	I ₁	l ₂	I ₃	I ₄	Load F max. in N
45	M 6	13	19	9	12	13	8,5	0,5	500
65	M 8	18	25	14	14	16	10,5	0,6	1000

Specification

- Latch Zinc die casting Powder coated Black, RAL 9005, textured finish SW Silver, RAL 9006, textured finish SR
- · Indexing mechanism Stainless steel
- Countersunk screw DIN 7991 Stainless steel
- RoHS

4

Stop locks GN 720 may be used as stops and feature a high degree of

The inside ball-spring latching mechanism has 4 latching positions at a distance of 90° each. Thanks to the bolt attachment using the countersunk screw, the latching position is freely selectable.

The bar is solid and may be machined, if required.

The countersunk screw is enclosed part of the order.

How to order	1	r	
	2	d ₁	
0 0 0 4	3	Туре	
GN 720-65-M8-A-SW	4	Color	