## GN 120.1

## **Opening Handles**

Plastic, for Latches



3.1

3.2

3.3

**4**.8

S

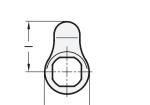
ര്

3.6

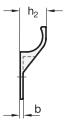
3.7

လ က

3.9

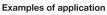


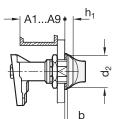
d

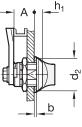














Latches GN 119

Latches GN 115

2

**SW** 



|                | • |                |                |          |      |                |        |          |          |                     |                 |          |        |        |          |          |
|----------------|---|----------------|----------------|----------|------|----------------|--------|----------|----------|---------------------|-----------------|----------|--------|--------|----------|----------|
| d <sub>1</sub> | b | h <sub>1</sub> | h <sub>2</sub> | Length I | s    | useable for *  |        |          |          |                     |                 |          |        |        |          |          |
|                |   |                |                |          |      | d <sub>2</sub> | GN 115 | GN 115.8 | GN 115.9 | GN 119<br>Edelstahl | GN 119<br>Stahl | GN 315.1 | GN 515 | GN 516 | GN 516.1 | GN 516.5 |
| 31             | 2 | 6              | 18             | 35       | 20,5 | 28             | х      | х        | х        | х                   | -               | -        | -      | -      | -        | -        |
| 32             | 2 | 8              | 18             | 36       | 20,5 | 30 / 32        | -      | -        | -        | -                   | х               | х        | х      | х      | х        | х        |

Specification

• Plastic (Polyamide PA)

- Black, matte finish
- Plastic Characteristics → Page 2158
- RoHS

## Information

Opening handles GN 120.1 are simple operating elements which are used in combination with key or push-button actuated locking devices. They have a low installation height and can be mounted as required in a 90° grid pattern together with the lock housing.

\* Used for latches actuated by key / socket key

Please note: The clamping range A1  $\dots$  A9 and/or the latch distance A is reduced by the dimension b.

## see also...

- List of Latch Types → Page 1196 ff.
- Protective Guide Plates GN 120.2 → Page 1270
- Internal Cabinet Handles GN 120.3 → Page XYZ

| How to order   |   | d <sub>1</sub> | G |  |
|----------------|---|----------------|---|--|
| GN 120.1-31-SW | 2 | Color          |   |  |

3.3 Hinging, Latching, Locking of Doors and Covers  $\ | \ \ \mbox{Page 1269}$