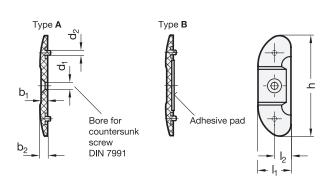
Protective Guide Plates

Plastic, for Latches

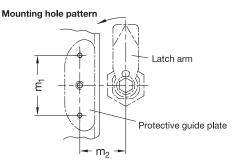


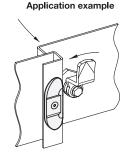




Type

- Mounting with countersunk screw
- B Mounting with adhesive pad





Ų	2								
h	b ₁	b ₂	d ₁	d ₂	I ₁	l ₂	m ₁	m ₂ ±2	useable for
60	4	4,6	M 4	3	20	10	40	35	GN 115 / GN 115.7 / GN 115.9 / GN 115.10 / GN 515

Specification

- Plastic (Polyamide PA)
 Black, matte finish
- Adhesive pad (only type B) Scotch-Mount [™] 4026 Double-sided,
- with polyurethane foam backing

 Plastic Characteristics → Page 2158
- RoHS

Information

SW

Protective guide GN 120.2 plates are used in connection with door latches, using the principle of friction. They prevent the latch arm from causing abrasion, for example to corrosion protection layers on a door frame. They additionally prevent unintended opening, as the latch arms lock into a small recess in their closed position.

If the $\rm d_2$ positioning tabs are not required they can easily be removed with side cutting pliers, for example.

see also...

- List of Latch Types → Page 1196 ff.
- Protective Caps GN 120 → Page 1268
- Internal Cabinet Handles GN 120.3 → Page XYZ

How to order	1	h
	2	b ₁
1 2 3 4	3	Туре
GN 120.2-60-4-A-SW	4	Color