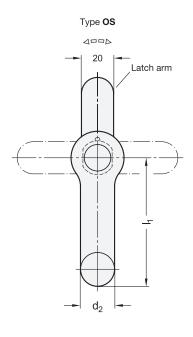
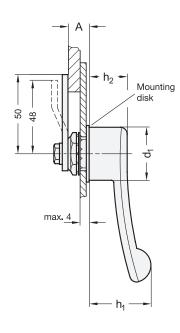
Latches

Operation with Lever, with and without Lock









|--|

- SL With lock, lockable by turning left (different locks)
- SR With lock, lockable by turning right (different locks)
- **OS** Without lock, turns 90° in both directions

Ţ	3						
I ₁	Latch arm distance	e A	d ₁	d ₂	h ₁	h ₂	
67	10	18	32	20	35	25	
85	10	18	37	23	41	25	

Specification

- Plastic
 - Technopolymer (Polyamide PA)
 - Glass fiber reinforced
 - Temperature resistant up to 130 °C
 - Black-gray, matte, similar to RAL 7021
- Latch arm Sheet steel zinc plated
- Key
 Brass nickel plated
- Other parts
 Steel zinc plated resp. brass
 or stainless steel
- Plastic Characteristics → Page 2158
- RoHS

On request

- Same lock
- · Different locks, with general key

Information

Latches GN 623.1 lock by a turning operation limited to 90° , which moves the latch arm in the locked position behind the door frame.

Latch arms with different bend angles cover a latch arm distance A from 10 and 18 mm.

The latches with lock are supplied with 2 keys. The key can be removed in both end positions.

For parts that take different locks, 400 different lock variants are available with correspondingly numbered keys.

see also...

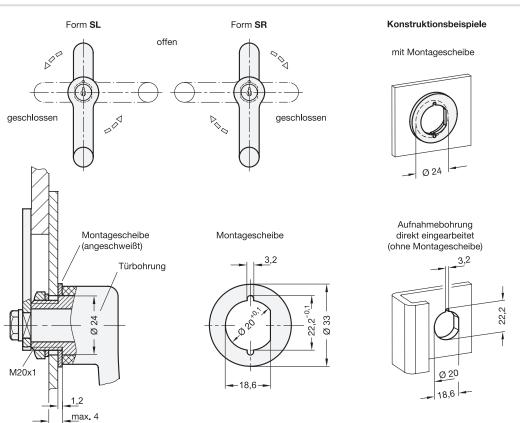
- Product Family Ergostyle® → Page 18
- List of Latch Types → Page 1196 ff.
- Latches GN 115 (Lockable) → Page 1203
- Latches GN 115 (Operation with Operating Elements) → Page 1200

How to order		I ₁
QN 623.1-85-SL-18		Туре
		Latch arm distance A





Construction and assembly instructions



6