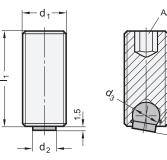
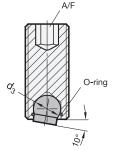
3.1

ന്

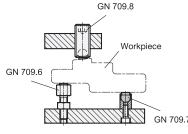
5







Application example of different clamping pads with O-ring



Type

- Ball steel, smooth contact face
- Ball steel, serrated contact face
- Ball plastic, smooth contact face

| $ d_2$ | | | | | |
|----------------|----------------------|----------------|----------------|-----|-------------|
| Ţ | 2 | | | | |
| d ₁ | I ₁ ±0,13 | d ₂ | d ₃ | A/F | Static load |

| • | \rightarrow | | | | | | | | |
|----------------|----------------------|----|----|----------------|---------------------------------|-----|------------------------|--------|--------|
| d ₁ | I ₁ ±0,13 | | | d ₂ | d ₃ Ball-Ø | A/F | Static load max. in kN | | |
| | | | | | | | Type B | Type R | Type K |
| M 12 | 25 | 35 | 50 | 6 | 7 | 6 | 12 | 6 | 2 |
| M 16 | 25 | 35 | 50 | 8,5 | 10 | 8 | 20 | 9 | 4 |

Specification

- Steel
- Tempered
- Property class 10.9
- Ball
 - Type B and R: Steel hardened (54+2 HRC)
- Type K: Plastic (Polyacetal POM)
- · O-ring Rubber NBR (Perbunan®)
- Strength Values of Screws → Page 2152
- Elastomer Characteristics → Page 2158
- Plastic Characteristics → Page 2158
- RoHS

Information

Clamping pads GN 709.8 are also used in jig and fixture construction, for example for clamping workpieces, as movable bearing surface or as stop. The swivel-mounted ball compensates uneven and non-parallel contact surfaces by as much as 10°. It is also secured against further twisting.

The O-ring holds the ball in position and prevents dirt from penetrating, resulting in a long service life and constant mobility.

see also...

- Clamping Pads GN 709.1 (with Threaded Stud) → Page 1128
- Clamping Pads GN 709.3 (with Threaded Stud, Adjustable) → Page 1130
- Clamping Pads GN 709.6 (with Threaded Stud, Adjustable) → Page 1131

| How to order | 1 | d ₁ | |
|-------------------|---|----------------|--|
| 1 2 3 | 2 | I ₁ | |
| GN 709.8-M12-25-B | | Туре | |

ന

0