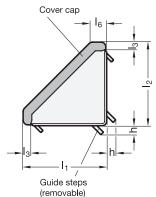
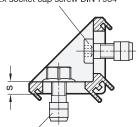
## Angle Pieces for Profile Systems 30 / 40 / 45

Aluminum, for Slot Widths 8 / 10, Assembly with T-Nuts / T-Slot Bolts





Assembly set for slot width 8: 2x T-nut GN 505



 $b_1$  $b_2$ 



3.1

ന

ന്

LO

ന

က

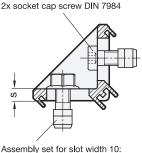
0

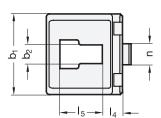
G





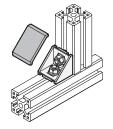
- Without assembly set, without cover cap
- With assembly set, with cover cap
- With assembly set, without cover cap

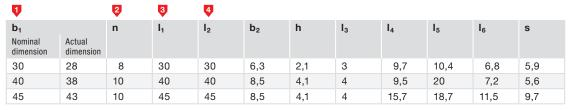




2x T-slot bolt GN 505.4

2x flange nut DIN 6923





## Specification

- · Aluminum die casting
  - Matte, tumbled
  - Powder coated Black, RAL 9005, textured finish Silver, RAL 9006, textured finish
    - SW SR

6

ΜT

- T-slot bolt GN 505.4 with hexagon flange nut DIN 6923
- Zinc plated, blue passivated
- T-nut GN 505 with socket head cap screw DIN 7984 Steel
- Zinc plated, blue passivated
- · Cover cap Plastic (Polyamide PA) Black, matte finish
- Plastic Characteristics → Page 2158
- RoHS

## Information

To mount angle pieces GN 960 in place, insert the assembly sets into the profile slot through the opening. When tightening, the nut or bolt will be cross-positioned and thus anchored in the slot.

For crossing profiles or when using the angle pieces with components without a slot, the removable guide steps can simply be snapped off.

After assembly, the cover caps are snapped into place via four lugs. They give the angle piece an attractive appearance and protect against dirt.

Even after repeated use, the cover caps will remain firmly attached to the angle pieces, thanks to the elastic snap-type lugs. If required, they are also available individually under standard GN 963 → Page 1826.

- T-Slot Bolts GN 505.4 → Page 1168
- T-Nuts GN 505 → Page 1169

How to order 2 n 3  $I_1$ 4  $I_2$ Type GN 960-45-10-45-45-A-SW **Finish**